For Project: Green-Jan-2024 Project Notes/Address: Location/Name: Incoming

Report Generated: 31/01/2024 13:24:50

Speed Intervals = 3 MPH Time Intervals = 5 minutes

Traffic Report From 31/12/2023 23:00:00 through 30/01/2024 23:59:59

85th Percentile Speed = 30.7 MPH

85th Percentile Vehicles = 28,500 counts

Max Speed = 72.0 MPH on 17/01/2024 06:05:00

Total Vehicles = 33,530 counts

AADT: 1116.1

Volumes - weekly vehicle counts

Assistant and a second	Time	5 Day	7 Day
Average Daily		1,217	1,092
AM peak	8:00 to 9:00	151	120
PM peak	3:00 to 4:00	109	99

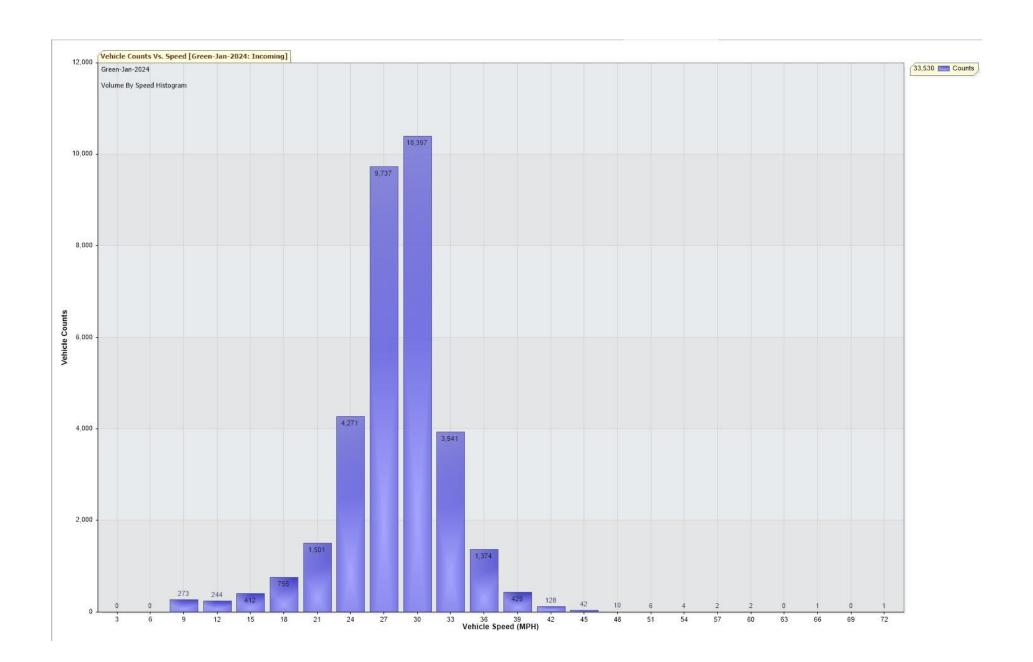
Speed

Speed limit: 30 MPH

85th Percentile Speed: 30.7 MPH

Average Speed: 26.5 MPH

Count over limit	Monday 874	Tuesday	Wednesday	40 May 2000	Friday	Saturday	Sunday
Count over limit	0/4	1038	783	766	858	846	775
% over limit	16.1	17.2	16.3	15.4	15.8	22.9	24.3
Avg speeder	33.0	32.8	32.9	32.8	33.0	33.1	33.3



For Project: Hurworth-Road-Jan-24

Project Notes/Address: Location/Name: Incoming

Report Generated: 31/01/2024 13:32:09

Speed Intervals = 3 MPH Time Intervals = 5 minutes

Traffic Report From 31/12/2023 23:00:00 through 31/01/2024 11:59:59

85th Percentile Speed = 31.2 MPH

85th Percentile Vehicles = 52,400 counts

Max Speed = 57.0 MPH on 26/01/2024 06:00:00

Total Vehicles = 61,647 counts

AADT: 2018.5

Volumes - weekly vehicle counts

makes section of the company of	Time	5 Day	7 Day
Average Daily		2,143	1,944
AM peak	8:00 to 9:00	205	162
PM peak	3:00 to 4:00	225	204

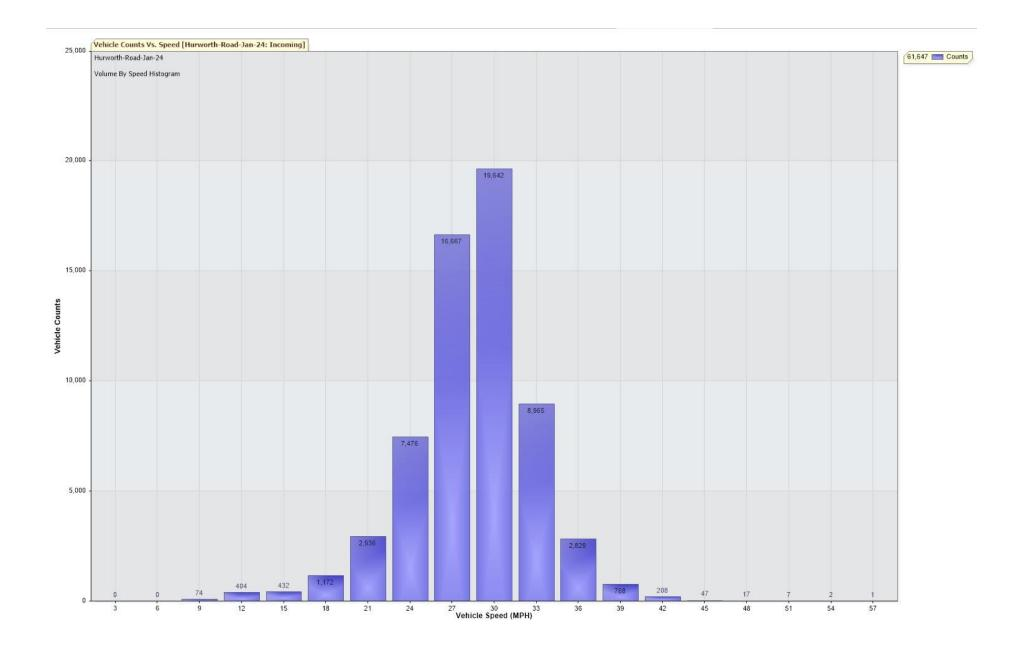
Speed

Speed limit: 30 MPH

85th Percentile Speed: 31.2 MPH

Average Speed: 26.9 MPH

- 100 TO 100 TO 1	Monday	Tuesday	Wednesday	Thursday	Friday	Saturday	Sunday
Count over limit	1820	2093	1793	1495	1752	1966	1925
% over limit	18.9	19.4	18.6	16.0	18.4	28.8	32.4
Avg speeder	32.7	32.6	32.7	32.7	32.7	32.9	32.9



For Project: Linden-Court-Jan24

Project Notes/Address: Location/Name: Incoming

Report Generated: 31/01/2024 13:36:31

Speed Intervals = 3 MPH Time Intervals = 5 minutes

Traffic Report From 31/12/2023 23:00:00 through 31/01/2024 11:59:59

85th Percentile Speed = 32.5 MPH

85th Percentile Vehicles = 106,777 counts

Max Speed = 60.0 MPH on 13/01/2024 19:05:00

Total Vehicles = 125,620 counts

AADT: 4113.1

Volumes - weekly vehicle counts

8	Time	5 Day	7 Day
Average Daily		4,314	3,963
AM peak	8:00 to 9:00	437	362
PM peak	4:00 to 5:00	360	324

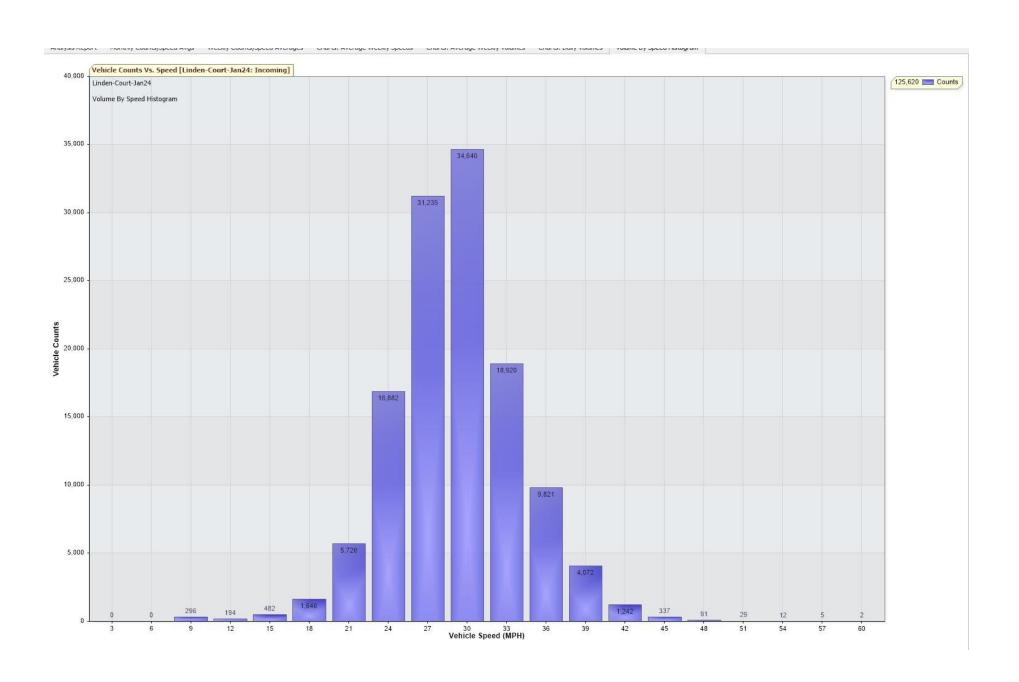
Speed

Speed limit: 30 MPH

85th Percentile Speed: 32.5 MPH

Average Speed: 27.6 MPH

	Monday	Tuesday	Wednesday	Thursday	Friday	Saturday	Sunday
Count over limit	5128	5644	5321	4794	5130	4583	3931
% over limit	26.5	26.2	26.3	25.7	27.5	30.4	32.7
Avg speeder	33.6	33.5	33.5	33.4	33.6	33.7	33.7



For Project: Roundhill-Road-Jan24

Project Notes/Address: Location/Name: Incoming

Report Generated: 31/01/2024 13:43:49

Speed Intervals = 3 MPH Time Intervals = 5 minutes

Traffic Report From 31/12/2023 23:00:00 through 31/01/2024 11:59:59

85th Percentile Speed = 25.7 MPH

85th Percentile Vehicles = 37,132 counts

Max Speed = 45.0 MPH on 06/01/2024 10:10:00

Total Vehicles = 43,685 counts

AADT: 1430.3

Volumes - weekly vehicle counts

AND THE PROPERTY OF THE PROPER	Time	5 Day	7 Day
Average Daily		1,514	1,380
AM peak	8:00 to 9:00	169	136
PM peak	3:00 to 4:00	156	138

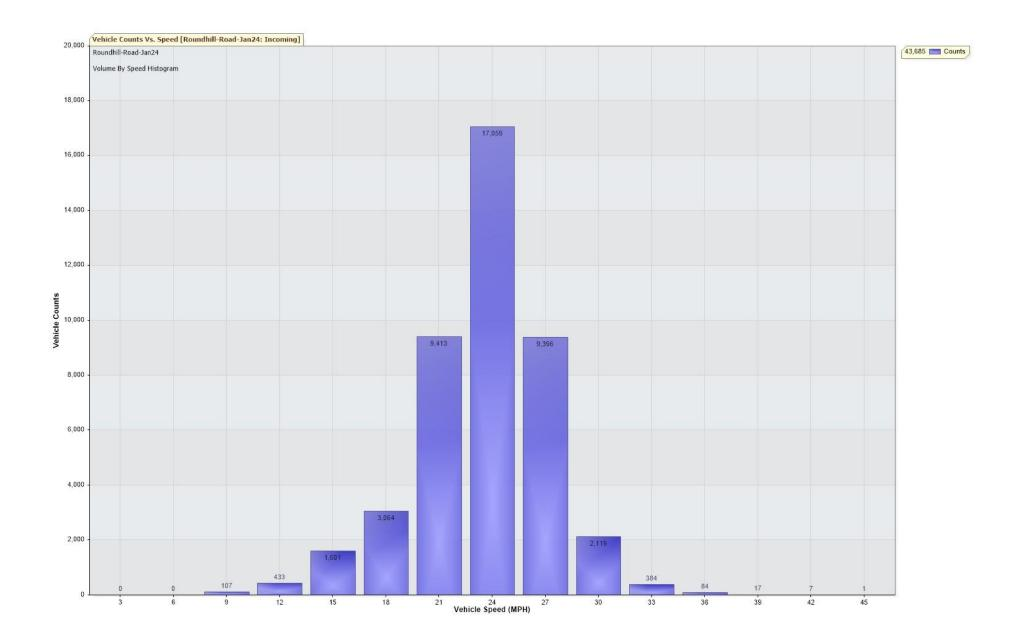
Speed

Speed limit: 30 MPH

85th Percentile Speed: 25.7 MPH

Average Speed: 22.0 MPH

7 11 11	Monday	Tuesday	Wednesday	Thursday	Friday	Saturday	Sunday
Count over limit	90	78	61	58	74	75	57
% over limit	1.4	1.0	0.9	0.9	1.1	1.5	1.4
Avg speeder	32.2	32.6	32.6	32.0	32.2	32.2	32.8



No data available for Metal Bridge